



GRADES

Helping With Math

Arithmetic Skill: Addition & Subtraction of Fractions

Remembering Guy Fawkes every 5th of November



Guy Fawkes Night is being celebrated to look back at the failed plot of 14 men in England to blow up the Houses of Parliament on November 5. This is being celebrated as a thanksgiving by preparing bonfires and fireworks. Suitable for students aged 7-11

This pack is suitable for learners aged 7 to 11 years old or 3rd to 6th graders. The content covers fact files and relevant basic and advanced activities of addition and subtraction of fraction topics that aim to develop and strengthen the learners' arithmetic skills.

Arithmetic Skill



Arithmetic is considered as one of the widely used language in the world. Learning arithmetic makes one's life easy to navigate using this important skill.



What is Arithmetic?

- This is a branch of mathematics that deals with the manipulation of numbers using different operations, such as: addition, subtraction, multiplication, and division.
- This is considered as a foundation to all the advanced mathematical skills that will be learned in the future.



ARITHMETIC BASED ON LEARNERS

- In Kindergarten, children start to learn how to count from 1 to 10, mainly by using their two hands.
- When they reach 1st grade, they now recognize numbers up to 20. They already know how to count by 5s and 10s, including the basics of addition and subtraction. They can now compare numbers using "greater than", "less than", and "equal".
- In 2nd grade, they learn how to use this skills in everyday life by learning how to tell the time and count money. They can now start counting up to 20 in their head, and learn basics of fractions and more complex addition and subtraction.
- Third graders learn more about fractions, decimals, multiplication and measuring weight and volume. They learn how to apply these skills in real life by following a recipe or making a change.



ARITHMETIC BASED ON LEARNERS

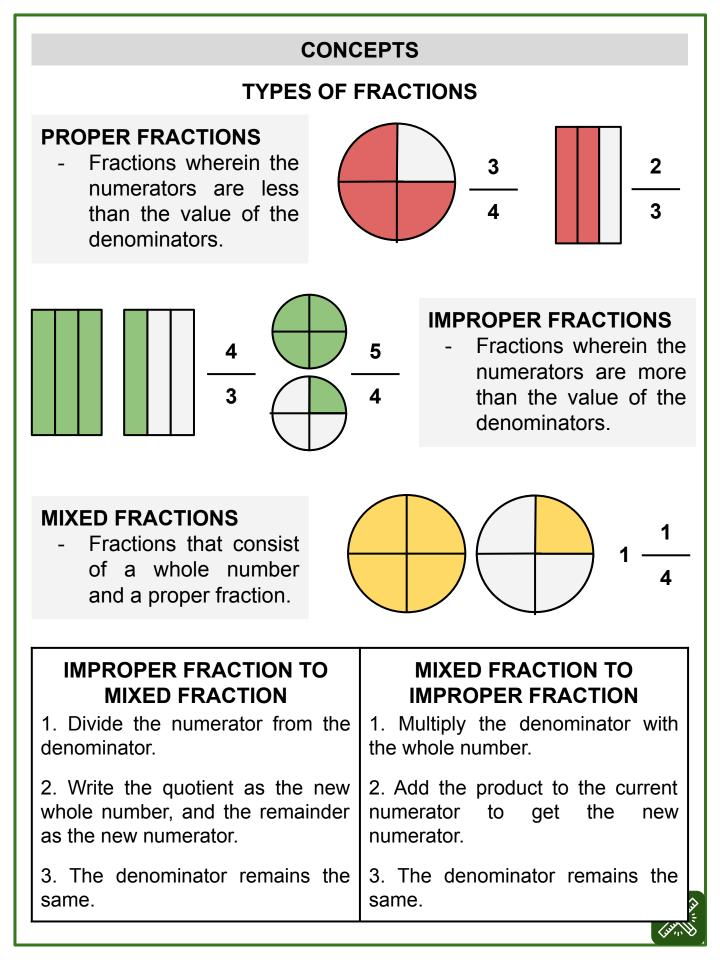
- Arithmetic for fourth graders focuses more on advanced multiplication, division, and fraction. Word problems introduced in this level help them with their logical skills.
- In fifth and sixth grade, they learn more complex mathematics such as adding, subtracting and multiplying fractions, learning about areas and perimeters, different types of triangles and even prime numbers.
- Middle schoolers learn basic algebra that focuses on finding one missing number often substituted by "x" or "y".
- High schoolers learn more about complex algebra, including geometry and trigonometry. This is the age range that mostly uses arithmetic in real-life.

What is a Fraction?

- Fractions represent a part of a whole.
- It has two parts: the numerator and denominator.
- The numerator is the upper part of a fraction. It tells the number of equal parts being taken.
- The denominator is the lower part of a fraction that tells the number of equal parts of a whole or collection.









ADDITION OF FRACTIONS

Step 1: Check that the denominators are the same. Step 2: Add the numerators as usual. Step 3: Simplify the fraction if possible.

Evamplas	1	2	3	2	1	3
Examples:	5	5	5	4	4	4

There will be times when you will be adding two fractions with different denominators. Here is what you need to do:

Step 1: Find the Least Common Denominator (LCD).

Step 2: Change each fraction to make their denominators the same with the LCD.

Step 3: Proceed to adding the fractions as usual.


1	1	1	2	2	1	3	1
3	6	3	2	6	6	6	2
Step 1 3 = 3, 6 , 6 = 6 , 12	9, 12, 18… 2, 18…		Step 2		S	tep 3	

REMEMBER!

If the sum becomes an improper fraction, convert it into a mixed fraction to simplify it.

When adding mixed fractions, convert it first into an improper fraction then convert it back again into a mixed fraction.





SUBTRACTION OF FRACTIONS

Step 1: Check that the denominators are the same. Step 2: Subtract the numerators as usual. Step 3: Simplify the fraction if possible.

Examples:	5	3	2	4	1	3
Examples:	7	7	7	5	5	5

There will be times when you will be subtracting two fractions with different denominators. Here is what you need to do:

Step 1: Find the Least Common Denominator (LCD).

Step 2: Change each fraction to make their denominators the same with the LCD.

Step 3: Proceed to subtracting the fractions as usual.

1	1	1	2 =	2	1	1	
2	4	2	2	4	4	4	
Step 1 2 = 2, 4 , 8, 10, 12 4 = 4 , 8, 12			Step 2		Step 3		

REMEMBER!

If the difference becomes an improper fraction, convert it into a mixed fraction to simplify it.

When subtracting mixed fractions, convert it first into an improper fraction then convert it back again into a mixed fraction.



PRACTICE TIME!

Let us try to solve the following equations below.

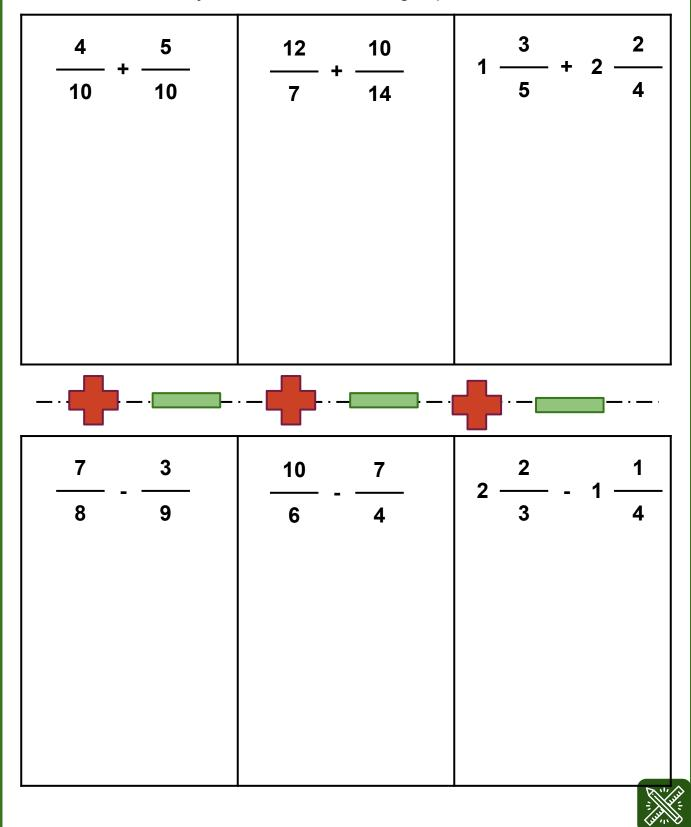


TABLE OF ACTIVITIES

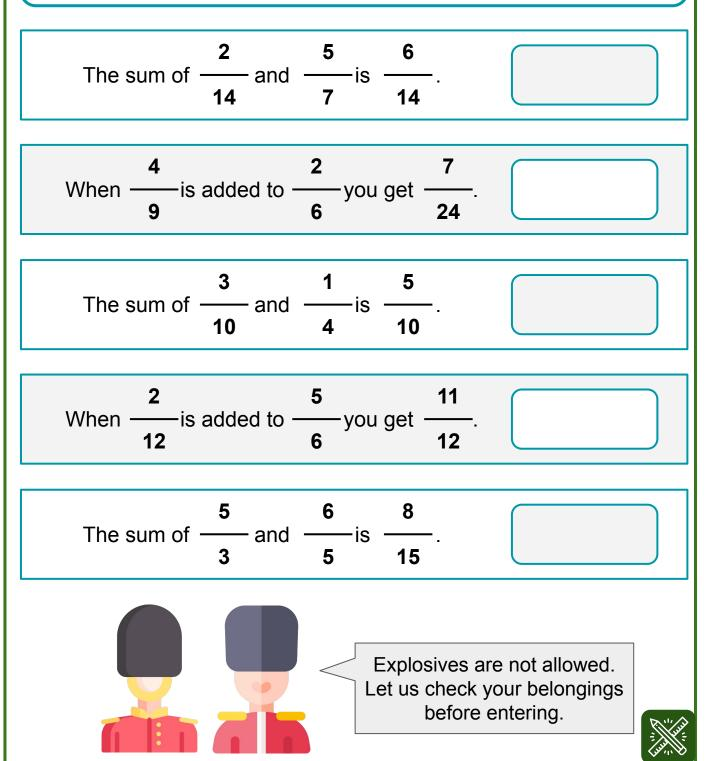
	Ages 7-9 (Basic) <u>G3 - G4</u>				
1	Check for Explosives				
2	Bonfire Night				
3	Celebrate Guy Fawkes				
4	Collect the Explosives				
5	Stop the Bomb				
Ages 9-11 (Advanced) <u>G5 - G6</u>					
6	We are Lost				
7	Leader of the Plot				
8	Stop the Gunpowder Plot				
9	Fireworks NIght				
10	The Historians				



CHECK FOR EXPLOSIVES


G3-G4 Basic

Before entering the premises of the House of Parliaments, the belongings of the people are being checked during this night. Check the equations below and provide the correct answers.



BONFIRE NIGHT

We will be celebrating Bonfire Night tonight. Help keep the fire alive throughout the whole night by providing the answers for the equations below.





G3-G4

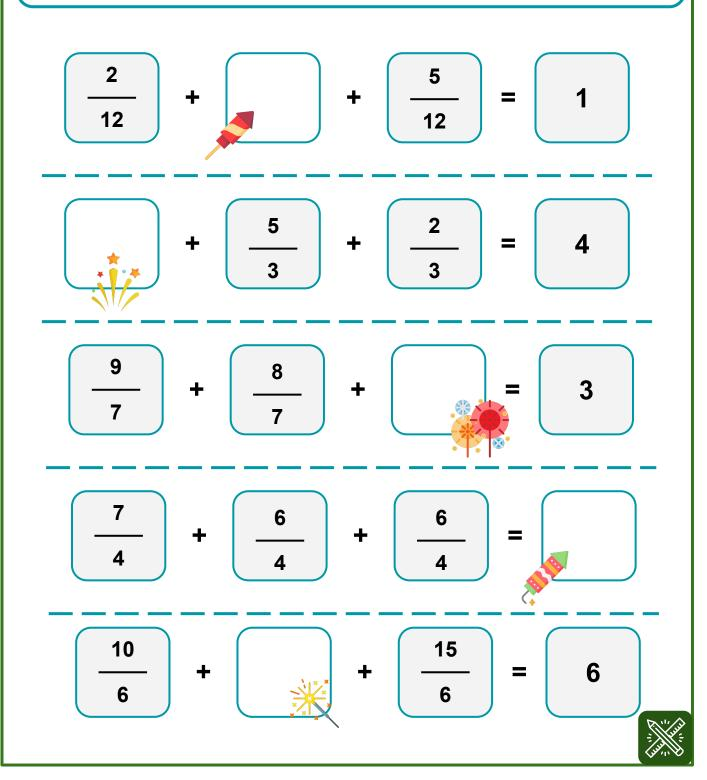
Basic

CELEBRATE GUY FAWKES

G3-G4

Basic

Guy Fawkes Night is being celebrated by lighting up fireworks. Prepare the fireworks that you will be using for the night and complete the equations below.

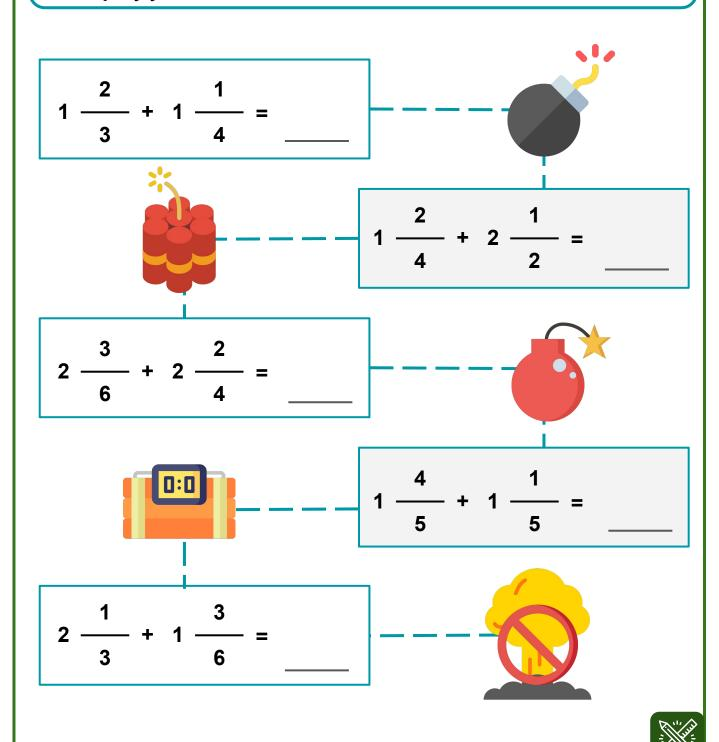


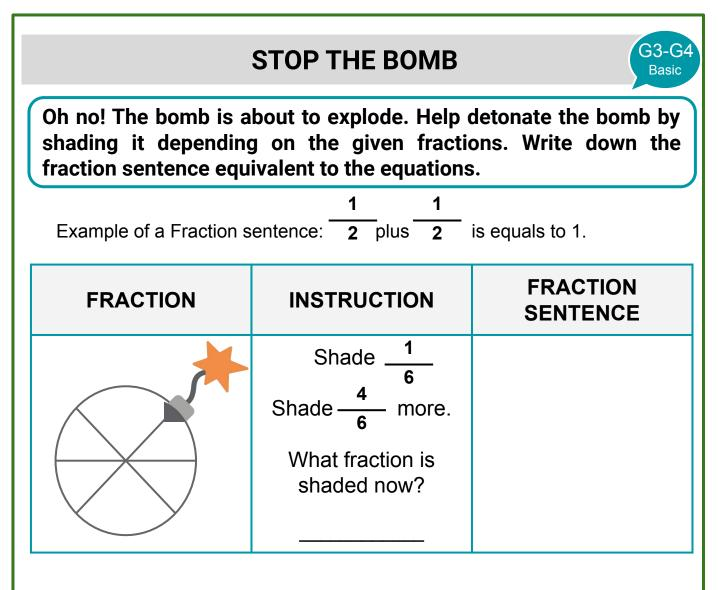
COLLECT THE EXPLOSIVES

G3-G4

Basic

Collect all the explosives on the way to help stop the explosion. Provide the sum of the mixed numbers along the way. Don't forget to simplify your answers.





FRACTION	INSTRUCTION	FRACTION SENTENCE
	Shade $\frac{2}{8}$ Shade $\frac{3}{8}$ more. What fraction is shaded now?	

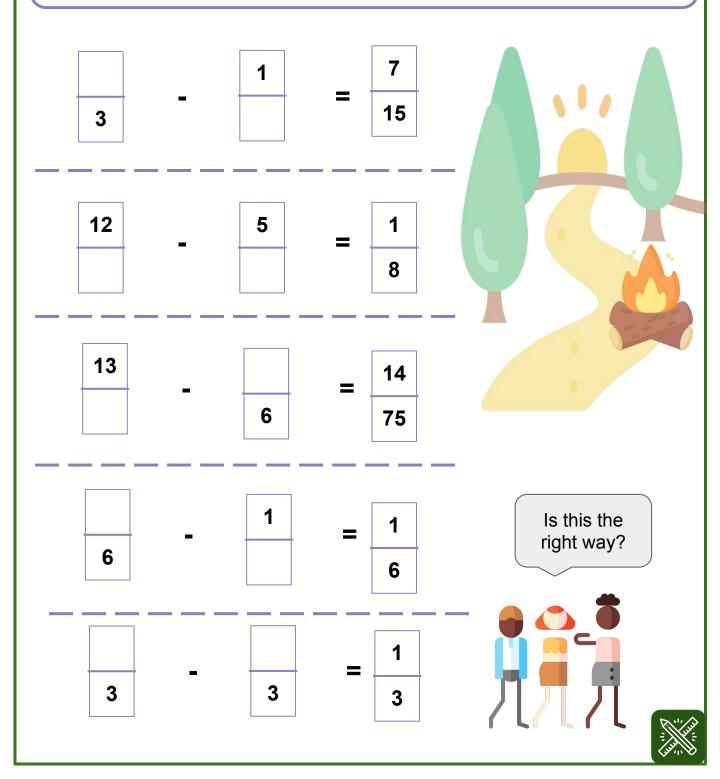


WE ARE LOST

G5-G6

Advanced

Jerry and his friends can't find their way to the bonfire that they made. Help them find the right way as you find the missing numerators and denominators to complete the equations below.



G5-G6

Advanced

Guy Fawkes was caught guarding the explosives to be used for the plot but he was not the original leader of the plot. Find out who led the Gunpowder Plot by answering the equations below.

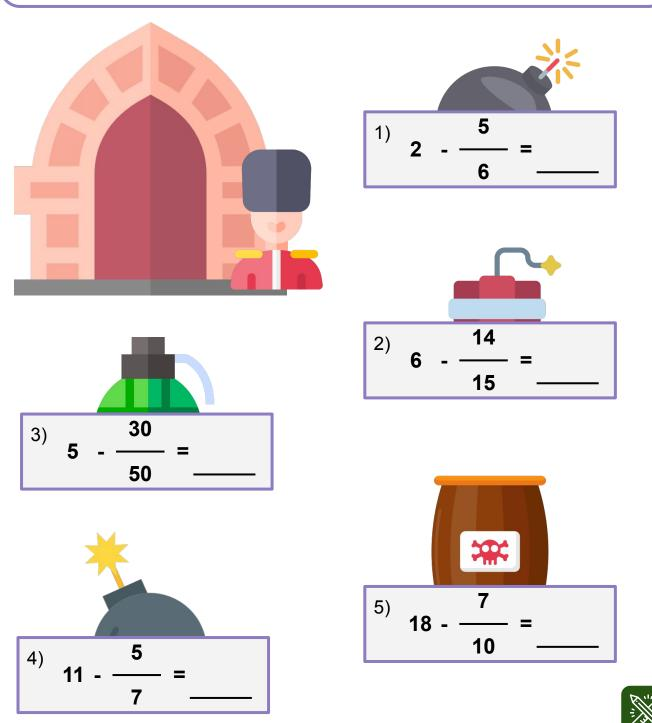
A =
$$\frac{1}{6}$$
 1)
 7
 $\frac{2}{4}$
 6
 $\frac{5}{6}$
 2)
 8
 $\frac{1}{2}$
 8
 $\frac{1}{3}$
 8
 $\frac{1}{3}$
 1
 1
 1
 1
 1
 1
 1
 1
 1
 1
 1
 1
 1
 1
 1
 1
 1
 1
 1
 1
 1
 1
 1
 1
 1
 1
 1
 1
 1
 1
 1
 1
 1
 1
 1
 1
 1
 1
 1
 1
 1
 1
 1
 1
 1
 1
 1
 1
 1
 1
 1
 1
 1
 1
 1
 1
 1
 1
 1
 1
 1
 1
 1
 1

STOP THE GUNPOWDER PLOT

G5-G6

Advanced

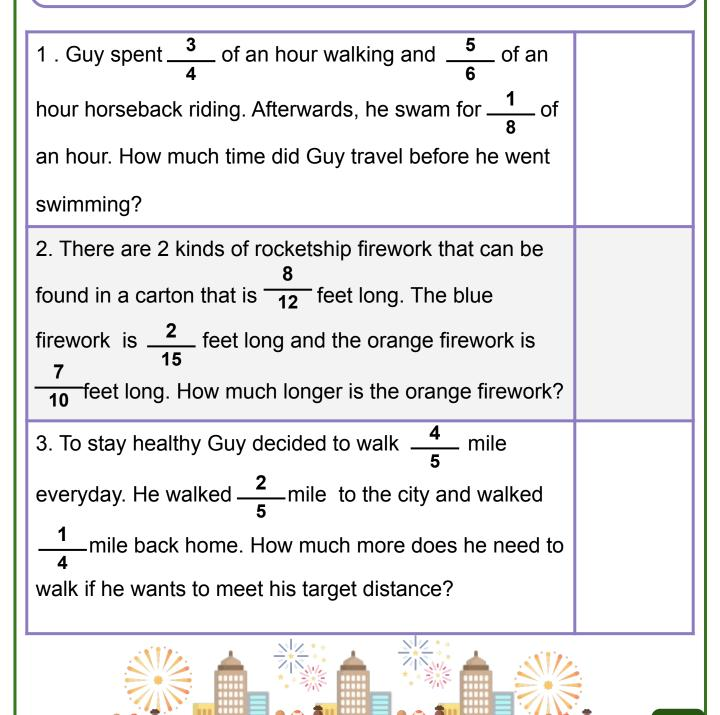
The following are explosives that might have been found in the cellar during the Gunpowder Plot. Identify the answer to the equations below to collect all the explosives and prevent the plot from happening.



FIREWORKS NIGHT

G5-G6 Advanced

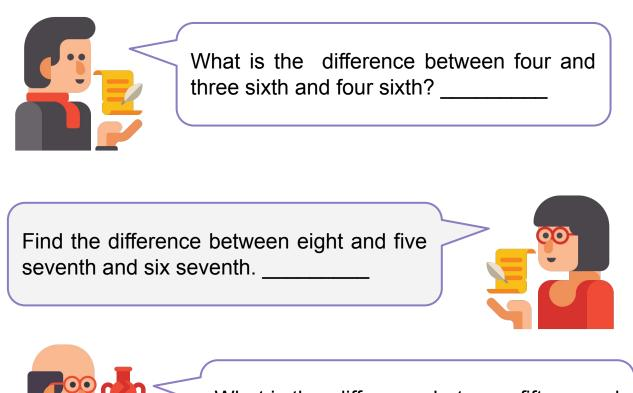
Celebrate the Fireworks Night with your family and friends and answer the following problems below. Don't forget to simplify your answers.



THE HISTORIANS



There are different historians who took into account the happenings on the night of November 5. Provide the answers to the following equations below. Write your answers in fraction form.




What is the difference between fifteen and two fourth and three fourth?


Find the difference between two and nine eleventh and ten eleventh.













Copyright Notice

This resource is licensed under the <u>Creative Commons</u> <u>Attribution-NonCommercial 4.0</u> International license.

You are free to:

- Share copy and redistribute the material in any medium or format
- Adapt remix, transform, and build upon the material

Under the following terms:

- Attribution You must give appropriate credit, provide a link to the license, and indicate if changes were made. You may do so in any reasonable manner, but not in any way that suggests the licensor endorses you or your use.
- NonCommercial You may not use the material for commercial purposes.

For more information on this license, visit the following link:

http://creativecommons.org/licenses/by-nc/4.0/

Where possible, free-use images are sourced from online repositories such as Wikipedia and Wikimedia Commons. References and sources for images are provided in the speaker notes section of this document.

Thank you!



Thank you

Thank you so much for purchasing and downloading this resource.

We hope it has been useful for you in the classroom and that your students enjoy the activities.

For more teaching and homeschooling resources like this, don't forget to <u>come back</u> and download the new material we add every week!

Thanks for supporting **Helping With Math**. We can provide teachers with low-cost, high-quality teaching and homeschooling resources because of our loyal subscribers and hope to serve you for many years to come.

- The Entire Helping With Math Team :)

