

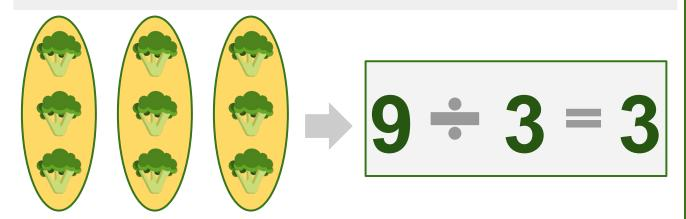
# Helping With Math

Division of Numbers within 100





Division is one of the four basic mathematics operations. It is the process of breaking a number into equal number of parts or groups. This worksheet pack will guide you to divide numbers.





## What is Division?

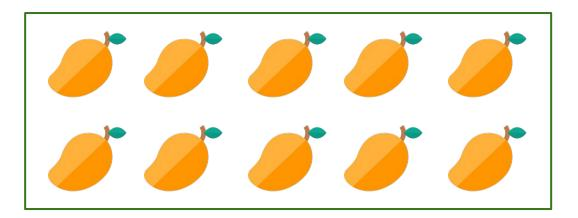


- **t** is the opposite of multiplication.
- It is the result of 'fair sharing'.
- The method of distributing a group of things, objects, or numbers into equal parts.

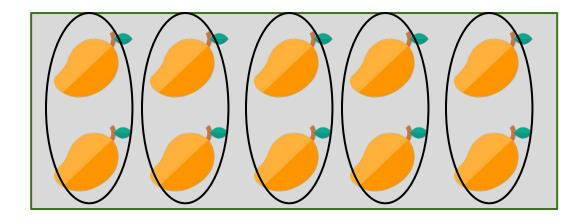


# **CONCEPTS OF DIVISION**

The main goal of division is to see how many equal groups are sharing fairly.



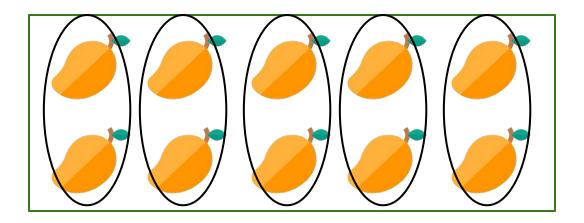
Is it possible to group these 10 mangoes into 2's?



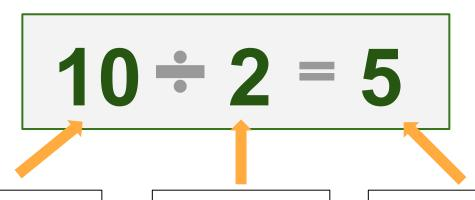


It is possible to group 10 into 2's! We actually made 5 equal groups.

# **DIVISION SENTENCE**



We can represent the picture above using mathematical symbols. A division sentence looks like this...



Dividend

**Divisor** 

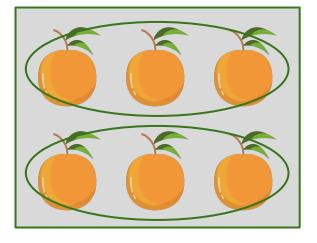
**Quotient** 

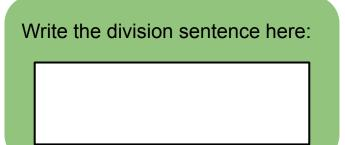
The number you are dividing up The number you are dividing by


The answer or result



# **DIVISION SENTENCE**







Write the division sentence here:		

**Dividend:** 

**Divisor:** 

**Quotient:** 



# DRAW ANY KIND OF FRUIT TO REPRESENT THE DIVISION SENTENCE



DRAW ANY KIND OF VEGETABLE TO REPRESENT THE DIVISION SENTENCE

#### TABLE OF ACTIVITIES


- 1. Helping Mr. Fruity
- 2. Fruity Groupy
- 3. Veggie Sentence
- 4. Fruits for Sale
- 5. Fruit Servings
- 6. The Fruit Stand
- 7. Vegetables for Sale
- 8. Mixed Fruits and Veggies
- 9. Making Fair Share
- 10. Solving with Apples



#### **HELPING MR. FRUITY**


These baskets can only be filled when the fruits are equally grouped together. Help Mr. Fruity to finish the task.

1





2






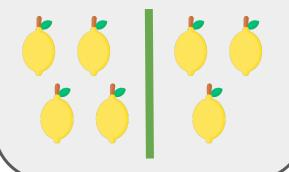
## **FRUITY GROUPY**

Perform division to find the answer. Encircle the correct group of fruits that corresponds the quotient.

1



2



3



\_\_\_\_ 4








## **VEGGIE SENTENCE**


Write a division sentence for the following group of vegetables.

1



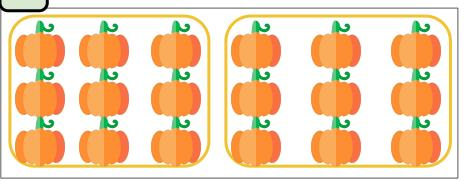
DIVISION SENTENCE

2



DIVISION SENTENCE

3



DIVISION SENTENCE

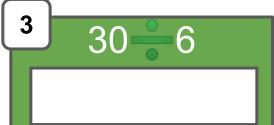


## FRUITS FOR SALE

Write the name of the fruit that contains the correct quotient.



1 40-10




24-4

4 63 9


## **FRUIT SERVINGS**

Group the set of fruits given the desired number.

Group the slices of watermelon into 4's.



Group these pineapples into 7's.



#### THE FRUIT STAND

Let us find some division concepts! Encircle the words that are related to division.

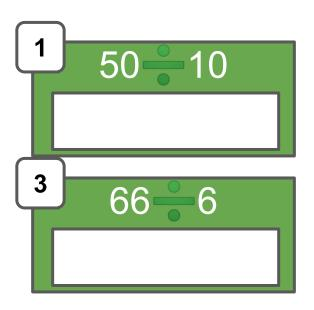


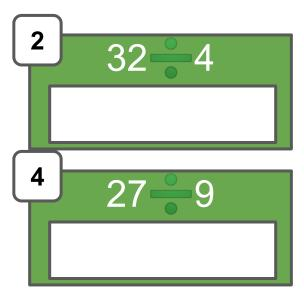
F D D T A O
I I I N P A
F V V E S P
J I I D O
Q S D T I L
E O E O V U
C R N U I L
Y S D Q D O
O Y B S E E



# **VEGETABLES FOR SALE**

Write the name of the vegetables that contain the correct quotient.







# **MIXED FRUITS AND VEGGIES**

Illustrate each division sentence using fruits and vegetables.

20-4










15 + 5

#### MAKING FAIR SHARE

Read each questions carefully. Write your solution and answer on the space provided.

Mr. Smith bought 100 pieces of tomatoes. He needs to put all of it in 10 baskets. How many tomatoes does each basket should contain to fairly distribute all of the tomatoes?





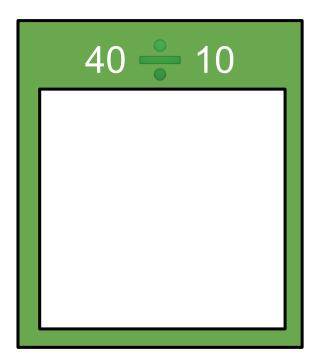



Mr.Farmer harvested 48 kilos of carrots. He has four customers to sell his products equally. Given that, how many kilos of carrots should each customer receive?




## **SOLVING WITH APPLES**

Solve for the quotient of the following items. Cut and paste the apples below to show your answer.







## **ANSWER GUIDE**

## **Activity 1**

- 1. 5 apples per basket
- 2. 5 lychees per basket

## **Activity 2**

- 1. 2
- 2. 3
- 3. 4
- 4. 2

## **Activity 3**

- 1.  $24 \div 3 = 8$
- 2.  $16 \div 2 = 8$
- 3.  $18 \div 2 = 9$

#### **Activity 4**

- 1. 4, tomato
- 2. 6, mango
- 3. 5, lychee
- 4. 7, avocado

## **Activity 5**

- The set of watermelons should create 6 equally divided groups.
- 2. The set of lychees should create 3 equally divided groups.



## **ANSWER GUIDE**

# **Activity 6**

- Divisor
- Dividend
- Divide

# **Activity 7**

- 1. 5, pumpkin
- 2. 8, tomato
- 3. 11, bell pepper
- 4. 3, brocolli

# **Activity 8**

Answers may vary.

# **Activity 9**

- 1. 10 tomatoes
- 2. 12 kilos each

# **Activity 10**

- 1. 4
- 2. 6

# **Copyright Notice**

This resource is licensed under the <u>Creative Commons</u>
Attribution-NonCommercial 4.0 International license.

#### You are free to:

- Share copy and redistribute the material in any medium or format
- Adapt remix, transform, and build upon the material

## Under the following terms:

- Attribution You must give appropriate credit, provide a link to the license, and indicate if changes were made. You may do so in any reasonable manner, but not in any way that suggests the licensor endorses you or your use.
- NonCommercial You may not use the material for commercial purposes.

For more information on this license, visit the following link:

#### http://creativecommons.org/licenses/by-nc/4.0/

Where possible, free-use images are sourced from online repositories such as Wikipedia and Wikimedia Commons. References and sources for images are provided in the speaker notes section of this document.

Thank you!



# Thank you

Thank you so much for purchasing and downloading this resource.

We hope it has been useful for you in the classroom and that your students enjoy the activities.

For more teaching and homeschooling resources like this, don't forget to <u>come back</u> and download the new material we add every week!

Thanks for supporting **Helping With Math**. We can provide teachers with low-cost, high-quality teaching and homeschooling resources because of our loyal subscribers and hope to serve you for many years to come.

- The Entire Helping With Math Team :)