


# Helping With Math

# **Understanding Basic Money Denominations**





The American dollar is the official money of the United States of America. It is also used in different countries outside the US. It has 7 paper bills (\$1, \$2, \$5, \$10, \$20, \$50, \$100) and 4 coins or cents (dime, nickel, penny, quarter).



I will buy a coffee at the shop. The cost of 1 coffee is \$1. If I will buy 3 coffees, how much money will I give to the cashier?









Since I will buy 3 coffees, it will cost me \$3. To be able to pay the exact amount, I will give the cashier 3 pieces of 1 dollar bill. I can also give her 12 quarters, or 30 dimes, or 60 nickels, or 300 pennies.





# **US DOLLAR CENTS**





- It is a copper-plated zinc coin
- It has Abraham Lincoln on one side
- It is worth 1 cent
- One penny can be written as 1¢ or \$0.01





- It is made of nickel and copper blend
- It is larger than a penny
- It is worth 5 cents
- One nickel can be written as 5¢ or \$0.05







5 pennies = 1 nickel





# **US DOLLAR CENTS**





- It is made of nickel and copper blend
- It is smaller than a penny or a nickel
- It has Franklin D. Roosevelt on the front
- It is worth 10 cents
- One dime can be written as 10¢ or \$0.10

10 pennies = 1 dime 2 nickels = 1 dime





- It is made of cupronickel
- It has George Washington on the front
- It is worth 25 cents
- One quarter can be written as 25¢ or \$0.25







25 pennies = 1 quarter 5 nickels = 1 quarter



# **US DOLLAR BILLS**





#### One dollar bill

- It features President George Washington
- \$1.00



#### Two dollar bill

- It features an engraving of John Trumbull's painting
- \$2.00



#### Five dollar bill

- It features President Abraham Lincoln
- \$5.00



#### Ten dollar bill

- It features Alexander Hamilton
- \$10.00



## Twenty dollar bill

- It features President
   Andrew Jackson
- \$20.00



## Fifty dollar bill

- It features President Ulysses Grant
- \$50.00



#### One hundred dollar bill

- It features a portrait of Benjamin Franklin
  - \$100.00



Let us count the coins!



16¢



















































Understanding Basic Money Denominations



#### Let us count the bills!









\$5 + \$2 + \$1 = \$8 or Eight dollars







\$20 + \$10 + \$5 = \$35 or Thirty-five dollars







100 + 50 + 20 = 170 or One hundred seventy dollars





\$100 + \$100 = \$200 or Two hundred dollars

# **EXERCISE**



It is now your turn to count the US dollar money! Write your answer beside the given.







#### Answer:







#### Answer:

















#### Answer:







Answer:

# **TABLE OF ACTIVITIES**

- 1. Candy Store
- 2. World Bookstore
- 3. Jupiter Drugstore
- 4. Melissa's Boutique
- 5. Toy Store
- 6. Lucky Star Supermarket
- 7. Luna Etoile Salon
- 8. Sweet Delights
- 9. Flower Shop
- 10. Moonlight Jewelry Store



# **CANDY STORE**

Help Alice buy all the candies she want! Draw a line to connect the US dollar coins with their respective names.

1.





2.



CANDYSHOP



3.









4.



•

•



# **WORLD BOOKSTORE**

Anthony bought an activity book for his son. Help his son connect the US dollar bills with its corresponding picture. Write the letter of the correct answer.





THE UNITED STATES OF AMERICA

L 88889965 F

12 In

L 8888965 F

12 In a banks to DDF DATE | 12 In

DDF DDF DATE | 12

2.



3.



4.



5.



A. Twenty dollar bill

B. One dollar bill

C. Ten dollar bill

D. Five dollar bill

E. Fifty dollar bill

# **JUPITER DRUGSTORE**

Help Amy put prices on each medicine. Write the equivalent value of each coins in two ways.

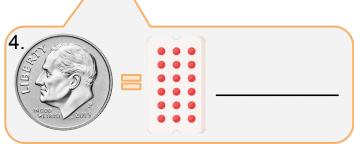












# **MELISSA'S BOUTIQUE**

Help the manager decide the prices of each item. Write the equivalent value of each bills.

1.





2.



3.





4.



5.





6.







## **TOY STORE**

Andrei is shopping for toys. He has bills and coins with him in his purse. He has bills of \$20, \$10 and coins of 5¢ and 1¢. Help Andrei find out how many of each of these bills or coins he must give to the cashier to buy each of the toys below.











1.













2.














3.












## **LUCKY STAR SUPERMARKET**

Meredith bought all the chips from the top shelf of the shop and Cristina bought all the fruits from the bottom shelf. As a cashier, make a bill receipt for them.

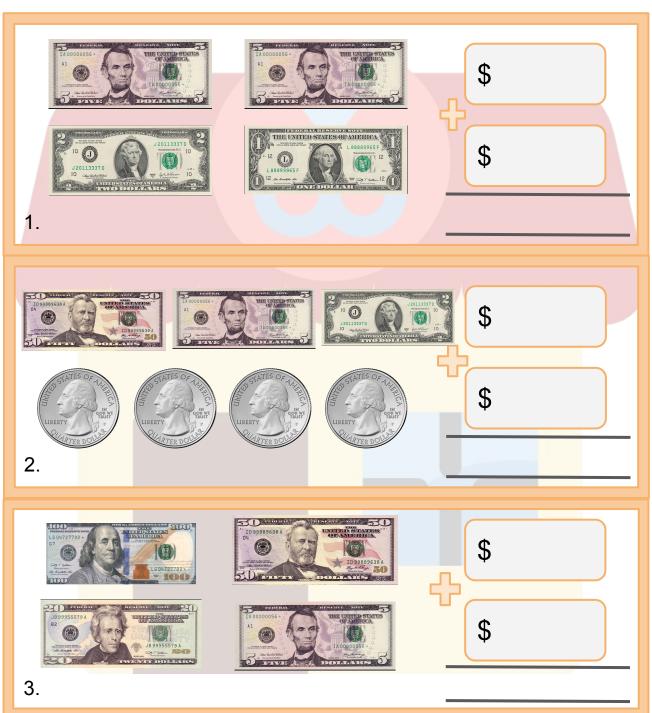


Meredith's bill		Cristina's bill	
Item	Amount	Item	Amount
	 Total:		 Total:



# **LUNA ETOILE SALON**

Help Izzie add how much money they gain all day. Write how much money there is each row and add.



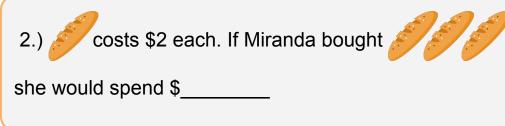
## **SWEET DELIGHTS**

Harvey owns a bakeshop downtown. Determine how much his friends spent in buying baked goods in his shop. Read the questions carefully and answer them in the space provided.



1.) Alex bought a for \$3 and a for \$10.

He spent \$ altogether.







4.) costs \$10 each pack. If Addison bought she would spend \$\_\_\_\_



## **FLOWER SHOP**

There is a flower shop that will open today! Help Arizona and her friends avail the discount by answering the following questions below.



3.) Harriet want to count the change in her pocket. She found 3 dimes, 11 pennies, and 4 nickels. How much money does she have?

2.) Zola went to the flower shop to buy some flowers. She bought 3 flowers. Each flower cost 10¢. How much money did Zola pay?



1.) Sofia has 5 nickels and 2 dimes. She wanted to buy a flower which costs 50¢. How much money does she have? Does she have enough money?



## **MOONLIGHT JEWELRY STORE**

Sofia is having a sale of some of her jewelries. Identify what is being asked in each problem.



Ring

Necklace

Earrings

Crown



\$10.00



\$8.00



\$6.00



\$12.00

- 1.) Which jewelry is the cheapest? \_\_\_\_\_
- 2.) Which jewelry is the most expensive? \_\_\_\_\_
- 3.) How much does the crown and necklace cost? \_\_\_\_\_
- 4.) How much does the ring and earrings cost? \_\_\_\_\_
- 5.) Which jewelries can be bought for \$14.00?

# **Copyright Notice**

This resource is licensed under the <u>Creative Commons</u>
Attribution-NonCommercial 4.0 International license.

#### You are free to:

- Share copy and redistribute the material in any medium or format
- Adapt remix, transform, and build upon the material

# Under the following terms:

- Attribution You must give appropriate credit, provide a link to the license, and indicate if changes were made. You may do so in any reasonable manner, but not in any way that suggests the licensor endorses you or your use.
- NonCommercial You may not use the material for commercial purposes.

For more information on this license, visit the following link:

## http://creativecommons.org/licenses/by-nc/4.0/

Where possible, free-use images are sourced from online repositories such as Wikipedia and Wikimedia Commons. References and sources for images are provided in the speaker notes section of this document.

Thank you!

# Thank you

Thank you so much for purchasing and downloading this resource.

We hope it has been useful for you in the classroom and that your students enjoy the activities.

For more teaching and homeschooling resources like this, don't forget to <u>come back</u> and download the new material we add every week!

Thanks for supporting **Helping With Math**. We can provide teachers with low-cost, high-quality teaching and homeschooling resources because of our loyal subscribers and hope to serve you for many years to come.

- The Entire Helping With Math Team :)