

# Helping With Math

Word Problems on Addition and Subtraction of Numbers

GRADE 1





Addition and subtraction of numbers are two of the most commonly used operations in real life. Addition is the process of putting similar things together while subtraction is the opposite process.

Bell has 9 pencils. Ariel gave her 5 more pencils. How many pencils does Bell have in all?



9 + 5 = 14

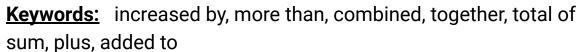
Nine plus five is equal to fourteen.

# **ADDITION OF NUMBERS**

## You need to know that...

# **ADDITION**

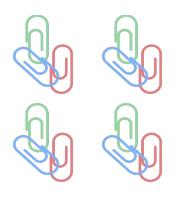
- ★ putting things altogether
- ★ counting of two groups of objects
- ★ finding how many objects in all
- ★ plus sign (+) is being used





## **EXAMPLE:**

Mae has 12 paper clips. Ana offered her 3 additional paper clips. What is the total of Mae's paper clips?







Sum

12

+

3

15

Twelve paper clips

plus

Three paper clips

Equals fifteen paper clips

# **SUBTRACTION OF NUMBERS**

## You need to know that...

# **SUBTRACTION**

- ★ taking one number away from another
- ★ Opposite of addition
- ★ finding how many objects were left
- ★ minus sign (-) is being used

**Keywords:** decreased by, minus, less, difference between/of, less than, fewer than left, left over, after

#### **EXAMPLE:**

Mae has 12 paper clips. Ana borrowed 3 paper clips from Mae. How many paper clips does Ana have left?



difference

12 - 3 = 9

Twelve Three paper clips minus paper clips

Equals nine paper clips

# PRACTICE EXERCISES

Use addition to find the answer. Write your answer in number and in words.

Use subtraction to find the answer. Write your answer in number and in words.


#### TABLE OF ACTIVITIES

- 1. Counting Sticks
- 2. My School Materials
- 3. One School Day
- 4. School Supply Packs
- 5. School Materials: Sum or Difference
- 6. Count the Correctors
- 7. Pen and Staples
- 8. All About Books
- 9. What's in My Bag?
- 10. School Errands



#### **COUNTING STICKS**

The opening of classes is almost here! There are many glue sticks! But how many are they? Answer the questions below and write your answer in words.



- 1. How many glue sticks are there in all?
- 2. If you buy four more glue sticks, How many glue sticks do you have in all?
- 3. If you buy eight more glue sticks, How many glue sticks do you have in all?





#### MY SCHOOL MATERIALS

Let's get ready with these paper clips, notebooks and pencils! Trace the each sentence and write on the box how many items in all.

There are sixteen paper clips.

I bought eleven pencils.



#### **ONE SCHOOL DAY**

Look at common situations in a school day. Read and answer the following questions. A space is provided for your answers.



1. John has five pencils and three notebooks. His sister has two more pencils than him. How many school supplies do they have in all?

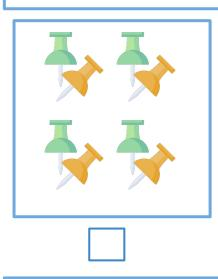
2. Sofia's class at school has fifteen pupils. Eight of them are girls. How many are boys?



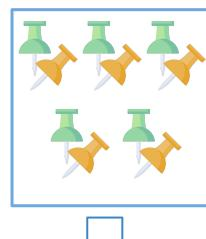
#### **SCHOOL SUPPLY PACKS**

Help Jack and Amy solve their problems regarding school supply packs.

Jack needs to determine two set packs of pins that will give him a total of 20 for his school project. Which among these three packs should he pick? Check your answers.

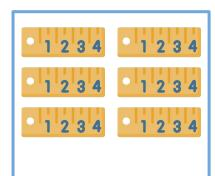







Amy is looking for 2 boxes of ruler with 15 pieces all in all for her homework. Which among these should she buy?

1234
1234
1234
1234
1234
1234









## **SCHOOL MATERIALS: SUM OR DIFFERENCE**

Here are your supplies needed for the start of the school year! Put a check if the situation is using addition or subtraction.

 Your teacher asked you to bring out ten crayons. After few minutes, she asked you to add three more. How many crayons did you bring out in all?



□ SUBTRACTION

2. Twelve notebooks are placed on the table. You get three notebooks. How many notebooks were left?



SUBTRACTION

3. Your Mom bought ten pencils. Your Dad bought five more. If you put them altogether, how many pencils do you have in all?

ADDITION

■ SUBTRACTION

4. Your brother has eight bags. He gave you three bags. How many bags were left to your brother?



**□** SUBTRACTION





# **COUNT THE CORRECTORS**

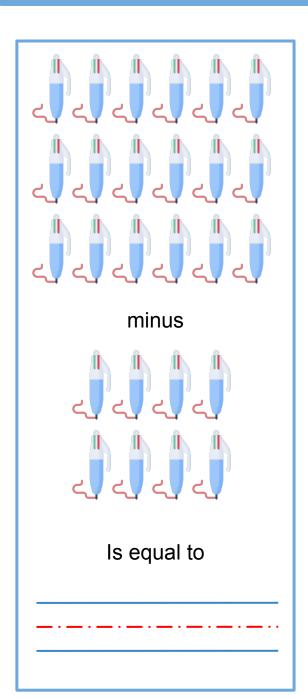
These are the correctors that you will be needing to erase some errors. Answer the questions that follow.

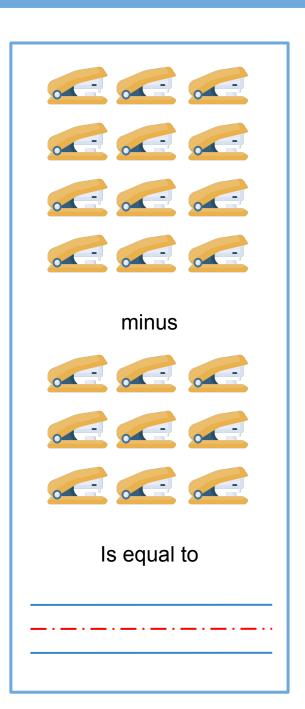
1.	How many correctors are there in all?	
2.	If six of your classmates borrowed your correctors, how many correctors do you still have?	
3.	If ten of them ran out already. How many are still usable?	



#### **PEN AND STAPLES**

These are materials needed to organize your things. Count how many then get the difference. Write your answer below.





#### **ALL ABOUT BOOKS**

Welcome, bookworms! Let's test your understanding about addition and subtraction of numbers. Solve for the following.

1. There are four books on the first shelf. There are two more books on the second shelf than the first shelf. Lastly, there are four more books on the third shelf than the second shelf. How many books are there in all?



Solution and answer.

2. In a bookstore, your mom put 5 boxes of crayons, 3 packs of pins, and 5 blue notebooks. The cart can only handle 20 items. How many more items can still be put in the cart?

Solution and answer.



#### WHAT'S IN MY BAG?

Get your school bag. I want you to do a list of things or school supplies that you have in your bag. A space is provided for your answers.

School Supplies that I Have in my Bag	How many?



How many school supplies do you have in all?



#### **SCHOOL ERRANDS**

It's time to create your own examples. Write or draw situations about addition and subtraction of numbers. Use your school experiences as examples.

1.

**Equation of the problem:** 

**Answer with correct label:** 

2.

**Equation of the problem:** 

**Answer with correct label:** 



# **Copyright Notice**

This resource is licensed under the <u>Creative Commons</u>
Attribution-NonCommercial 4.0 International license.

#### You are free to:

- Share copy and redistribute the material in any medium or format
- Adapt remix, transform, and build upon the material

## Under the following terms:

- Attribution You must give appropriate credit, provide a link to the license, and indicate if changes were made. You may do so in any reasonable manner, but not in any way that suggests the licensor endorses you or your use.
- NonCommercial You may not use the material for commercial purposes.

For more information on this license, visit the following link:

#### http://creativecommons.org/licenses/by-nc/4.0/

Where possible, free-use images are sourced from online repositories such as Wikipedia and Wikimedia Commons. References and sources for images are provided in the speaker notes section of this document.

Thank you!



# Thank you

Thank you so much for purchasing and downloading this resource.

We hope it has been useful for you in the classroom and that your students enjoy the activities.

For more teaching and homeschooling resources like this, don't forget to <u>come back</u> and download the new material we add every week!

Thanks for supporting **Helping With Math**. We can provide teachers with low-cost, high-quality teaching and homeschooling resources because of our loyal subscribers and hope to serve you for many years to come.

The Entire Helping With Math Team :)